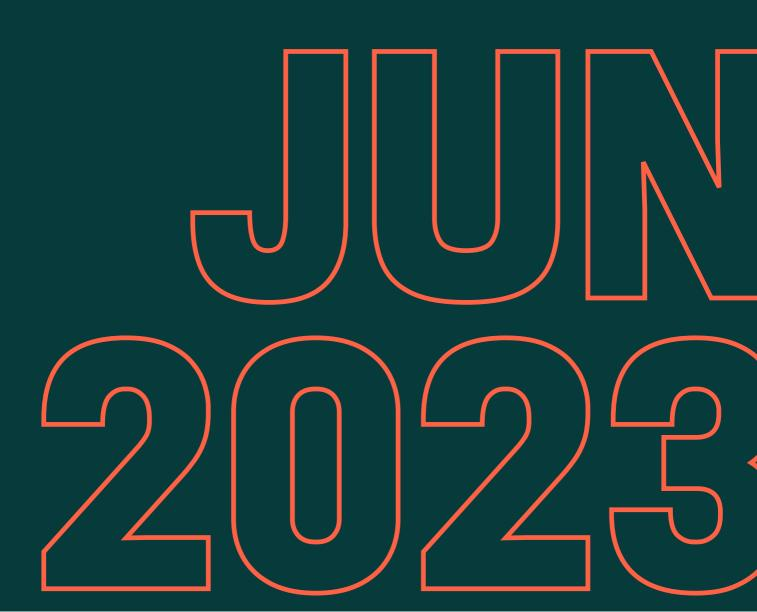


NEW HAMPSHIRE LOTTERY COMMISSION INVESTIGATION & COMPLIANCE DIVISION

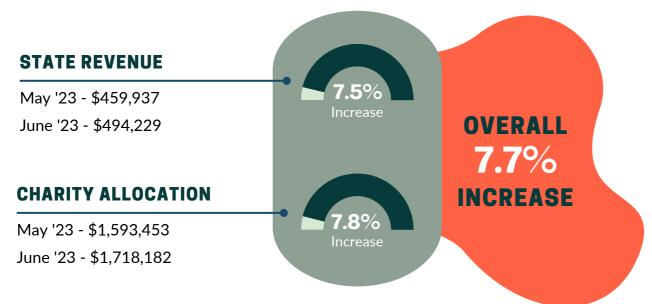
GAMES OF CHANCE & HISTORIC HORSE RACING MARKET TRENDS REPORT



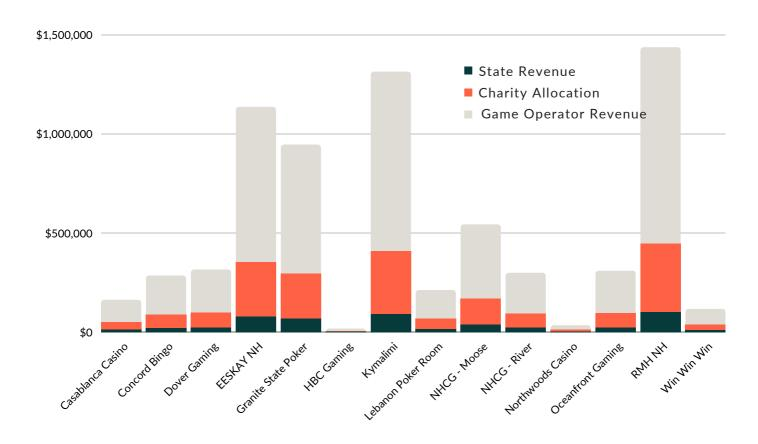
GOC STATE REVENUE BY LICENSED GAME OPERATOR

GAME OPERATOR	CHIPS W/ No value	CHIPS W/ VALUE	TOTAL STATE Revenue
Casablanca Casino, LLC	\$1,391	\$9,913	\$11,304
Concord Bingo Too, LLC	\$ 0	\$19,660	\$19,660
Dover Gaming, LLC	\$O	\$21,915	\$21,915
EESKAY NH, LLC	\$0	\$78,341	\$78,341
Granite State Poker Alliance, LLC	\$6,614	\$59,508	\$66,122
HBC Gaming, LLC	\$0	\$1,149	\$1,149
Kymalimi, LLC	\$0	\$90,608	\$90,608
Lebanon Poker Room & Casino, LLC	\$925	\$14,173	\$15,099
NHCG, LLC - The Lucky Moose	\$O	\$37,432	\$37,432
NHCG, LLC - The River Casino	\$O	\$20,856	\$20,856.
Northwoods Casino, LLC	\$553	\$1792	\$2345
Oceanfront Gaming, Inc.	\$O	\$21,384	\$21,384
RMH NH, LLC	\$0	\$99,109	\$99,109
Win Win Win, LLC	\$1,507	\$7,398	\$8,905
MONTHLY TOTAL	\$10,989	\$483,240	\$494,229

GOC MONTHLY COMPARISON STATE REVENUE & CHARITY ALLOCATION



GOC REVENUE BY LOCATION



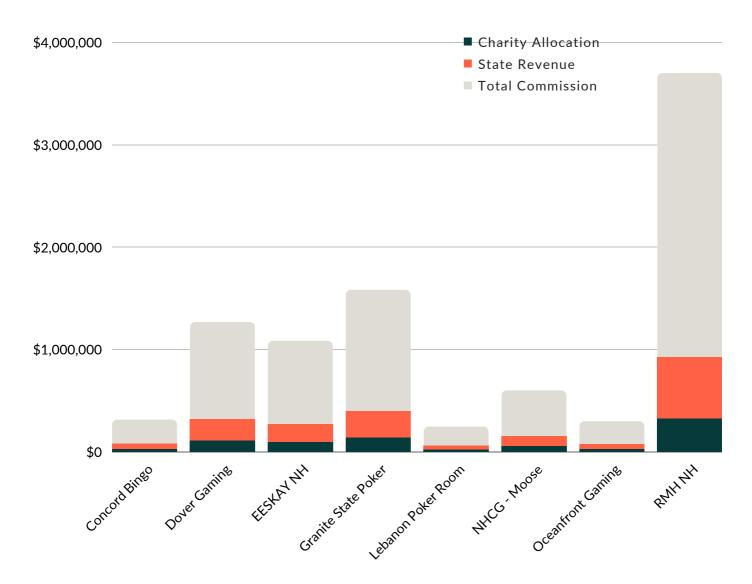
GAME OPERATOR	TOTAL STATE REVENUE	TOTAL CHARITY Allocation*	TOTAL Revenue
Casablanca Casino, LLC	\$11,304	\$39,061	\$111,604
Concord Bingo Too, LLC	\$19,660	\$68,660	\$196,171
Dover Gaming, LLC	\$21,915	\$75,936	\$216,960
EESKAY NH, LLC	\$78,341	\$274,193	\$783,408
Granite State Poker Alliance, LLC	\$66,122	\$228,007	\$651,449
HBC Gaming, LLC	\$1,149	\$4,022	\$11,493
Kymalimi, LLC	\$90,608	\$317,128	\$906,080
Lebanon Poker Room & Casino, LLC	\$15,099	\$50,871	\$145,345
NHCG, LLC - The Lucky Moose	\$37,432	\$131,012	\$374,320
NHCG, LLC - The River Casino	\$20,856	\$71,950	\$205,571
Northwoods Casino, LLC	\$2,345	\$8,161	\$23,316
Oceanfront Gaming, Inc.	\$21,384	\$74,538	\$212,967
RMH NH, LLC	\$99,109	\$346,883	\$991,094
Win Win Win, LLC	\$8,905	\$27,760	\$79,315
MONTHLY TOTAL	\$494,229	\$1,718,182	\$4,909,092

*Total charity allocation is before rent paid to game operator.

GOC MONTHLY COMPARISON BY GAME TYPE TOURNAMENTS, CASH POKER, TABLE GAMES

Tournaments	Cash Poker	Table Games (Roulette, Blackjack, Etc.)
May '23 \$85,843	May '23 \$1,191,682	May '23 \$3,110,497
June '23 \$96,916	June '23 \$1,260,555	June '23 \$3,551,621
Increased by 12.9%	Increased by 5.8%	Increased by 14.2%
Table Games -D. 98	Total Revenue From Games May '23 \$4,388,022 June '23 \$4,909,092	Tournaments 2.0% Cash Poker 25.7%
·.90	OVERALL 11.9% INCREASE	Ug o

HHR GAMING LOCATION BREAKDOWN LICENSED GAME OPERATOR EMPLOYERS



GAMING LOCATION	TOTAL Handle	TOTAL Commission	TOTAL CHARITY Allocation	TOTAL STATE REVENUE
Concord Bingo Too, LLC	\$3,996,224	\$312,507	\$27,344	\$50,782
Dover Gaming, LLC	\$14,509,714	\$1,265,556	\$110,736	\$205,653
EESKAY NH, LLC	\$11,782,896	\$1,082,454	\$94,715	\$175,899
Granite State Poker Alliance, LLC	\$17,478,378	\$1,579,810	\$138,233	\$256,719
Lebanon Poker Room & Casino LLC	\$2,777,831	\$244,432	\$21,388	\$39,720
NHCG, LLC - The Lucky Moose	\$7,233,452	\$597,840	\$52,310	\$97,149
Oceanfront Gaming, Inc.	\$3,140,079	\$296,428	\$25,937	\$48,170
RMH NH, LLC	\$41,554,461	\$3,698,195	\$323,592	\$600,957
MONTHLY TOTAL	\$102,473,036	\$9,077,222	\$794,257	\$1,475,049

HHR MONTHLY COMPARISON STATE REVENUE, BREAKAGE, CHARITY ALLOCATION, ETC.

		A
STATE REVENUE		
May '23 - \$1,337,184	10.3% Increase	
June '23 - \$1,475,049		
BREAKAGE		
May '23 - \$12,791	11.1% Increase	
June '23 - \$14,213		
CHARITY ALLOCATION		OVERALL
May '23 - \$720,022	10.3% Increase	9.9%
June '23 - \$794,257		INCREASE
HANDLE		
May '23 - \$93,286,072	9.8% Increase	
June '23 - \$102,473,036		
COMMISSION		
May '23 - \$8,228,824	10.3% Increase	
June '23 - \$9,077,222		

DISCLAIMER

Any Games of Chance/Historic Horse Racing Monthly Financial Reports and or State Revenue Invoices that are late and have not been submitted to the NH Lottery Commission Investigation & Compliance Division, are not calculated into these amounts or graphs shown.